

Deliverable D3.2

Report on the role of coupling between core gyration and higher-order spin-wave modes

Project Number 101070290

Project name Nonlinear Magnons for Reservoir Computing in Reciprocal

Space

Project acronym NIMFEIA

Work Package WP3 Modelling the magnon reservoir in the GHz regime

Type Report

Dissemination level Public

Lead Beneficiary HZDR

Due date of delivery Month 21 - June 2024

Disclaimer:

The NIMFEIA project has received funding by the European Union's Research and Innovation Programme Horizon Europe under grant agreement No 101070290. However, views and opinions expressed in this document are those of the authors only and do not necessarily reflect those of the European Union. The European Union cannot be held responsible for them.

1. Background

This Deliverable is related to Task 3.2 of the NIMFEIA project. The overarching goal of the task is to investigate the magnetic response of the vortex-based magnon reservoir to arbitrary GHz inputs.

The focus of the Deliverable is the role of vortex core dynamics on the magnon modes, where it was anticipated at the outset of the project that coupling between the core and the magnon modes would lead to additional scattering channels that could be beneficial for reservoir computing. Since the magnon reservoir relies on magnon-magnon interactions to perform nonlinear transformations between inputs and outputs, such as three-magnon scattering between input radial modes and output azimuthal modes for pattern recognition tasks as discussed in Körber et al. [Nat. Commun. 14, 3954 (2023)], the presence of additional core dynamics might confer a higher-dimensional output space to the reservoir that could facilitate classification tasks.

The Deliverable takes the form of the scientific article,

Self-induced Floquet magnons in magnetic vortices

C. Heins, L. Körber, J.-V. Kim, T. Devolder, J. H. Mentink, A. Kákay, J. Fassbender,

K. Schultheiss, H. Schultheiss

arXiv:2409.02583v1 (2024)

which has been deposited on the arXiv preprint server in September 2024.





2. Executive summary of the Deliverable

The Deliverable describes a combined experimental, computational, and theoretical study that sheds light on a discovery in nonlinear magnetization dynamics, namely the appearance of **self-induced Floquet magnon modes** in the vortex-state.

Floquet states in condensed matter refer to the new modes that appear when a periodic term is introduced into the Hamiltonian \mathcal{H} ,

$$\mathcal{H} \to \mathcal{H}(t), \, \mathcal{H}(t+T) = \mathcal{H}(t),$$

where T is the period of the additional forcing. Like Bloch states arising from the discrete translational symmetry of a crystal lattice, i.e., a periodic potential in space, Floquet states appear as a result of the periodic potential in time. While Bloch states are shifted in momentum space, Floquet states are shifted in energy by multiples of the drive frequency, which expands the range of possible behavior and properties of condensed matter, such as the emergence of topological band structures. Termed "Floquet engineering", such periodic driving applied to electronic systems to tailor quantum effects has seen growing interest within the research community over the past decade.

In the Deliverable, we demonstrate that steady-state gyration of the vortex core, representing the orbital motion of the core around the disc centre at a rate of hundreds of MHz, is an efficient mechanism to generate Floquet magnon bands. The gyration can be sustained either by applying a radio-frequency magnetic field (at or close to the natural gyration frequency) in the plane of the film, or by exciting higher-order spin wave modes, which subsequently drive the core gyration. We believe that the latter is unique to the vortex case, a process which we term self-induced Floquet states.

These results provide greater insight into how the core gyration affects the spectrum of higher-order spin wave modes, which opens up new possibilities for pattern recognition applications.



3. The Deliverable - C. Heins et al., arXiv:2409.02583v1

Self-induced Floquet magnons in magnetic vortices

C. Heins, 1,2 L. Körber, 1,2,3 J.-V. Kim, 4 T. Devolder, 4 J. H. Mentink, 3 A. Kákay, 1 J. Fassbender, 1,2 K. Schultheiss, 1,a and H. Schultheiss, 1,b

¹⁾Helmholtz-Zentrum Dresden–Rossendorf, Institut für Ionenstrahlphysik und Materialforschung, D-01328 Dresden, Germany

²⁾ Fakultät Physik, Technische Universität Dresden, D-01062 Dresden, Germany

³⁾Radboud University, Institute of Molecules and Materials, Heyendaalseweg 135, 6525 AJ Nijmegen, The Netherlands

⁴⁾Centre de Nanosciences et de Nanotechnologies, CNRS, Université Paris-Saclay, 91120 Palaiseau, France

(Dated: September 5, 2024)

Driving condensed matter systems with periodic electromagnetic fields can result in exotic states not found in equilibrium. Termed Floquet engineering, such periodic driving applied to electronic systems can tailor quantum effects to induce topological band structures and control spin interactions. However, Floquet engineering of magnon band structures in magnetic systems has proven challenging so far. Here, we present a class of Floquet states in a magnetic vortex that arise from nonlinear interactions between the vortex core and microwave magnons. Floquet bands emerge through the periodic oscillation of the core, which can be initiated by either driving the core directly or pumping azimuthal magnon modes. For the latter, the azimuthal modes induce core gyration through nonlinear interactions, which in turn renormalizes the magnon band structure. This represents a self-induced mechanism for Floquet band engineering and offers new avenues to study and control nonlinear magnon dynamics.

The electronic band structure of a crystal is characterized by Bloch states, which reflect the discrete translational symmetry of the underlying periodic potential in space. For periodic driving in time, an analogous phenomenon called Floquet states can arise. While Bloch states are shifted in momentum space, Floquet states are shifted in energy by multiples of the drive frequency, which expands the range of possible behavior and properties of condensed matter¹. Recently, periodic drive using ultrafast laser pulses has been used to induce topological Floquet states^{2-8,15}, Floquet phase transitions^{16,17}, modulations of optical nonlinearity¹⁸, novel states in Josephson junctions¹⁹, and to perform band engineering in black phosphorus²⁰. Similarly, Floquet states also enable the dynamical control of spin exchange interactions^{9–14}, which suggests the possibility of inducing novel features in the collective excitations of magnetically ordered systems, such as magnons.

While Floquet engineering in magnetic systems has been studied theoretically in different contexts^{21–29}, experimental evidence of magnetic Floquet modes remains scarce. The main difficulty in using laser illumination, for example, to modulate intrinsic material parameters such as exchange and anisotropy is that strong dissipation in the electron and phonon systems occurs much faster than the characteristic time scale of coherent excitations, such as magnons in the microwave regime. Here, we present an approach for magnetic materials that does not involve modulating material constants directly, but instead harnesses distinct internal modes that act as the periodic drive. Specifically, we show that the sub-GHz gyrotropic eigenmode of a magnetic vortex³⁰, as sketched in Fig. 1, can induce Floquet states through nonlinear coupling. These states are distinct from the GHz-range magnon modes

GROUND-STATE MAGNONS OF A MAGNETIC VORTEX STATE

Ferromagnetic disks with certain aspect ratios host magnetic vortices as ground states as shown in Fig. 1(a). Vor-

about a static vortex at equilibrium. Moreover, the sole excita-

tion of GHz magnons by an external magnetic field drives the

vortex core into steady state gyration through this nonlinear

coupling, which in turn renormalizes the magnon band struc-

ture. We term this self-induced Floquet band engineering.

netic vortices as ground states³¹, as shown in Fig. 1(a). Vortices possess two distinct classes of dynamical eigenmodes, gyrotropic and geometrically-quantized magnon modes. Gyrotropic modes involve the gyration of the vortex core around its equilibrium position at the disk center^{32,33} [Fig. 1(b)]. The frequency of the fundamental gyration mode is in the MHz range and proportional to the geometric aspect ratio $f_{\rm g} \sim$ L/D to lowest order, where D and L are the diameter and thickness of the disk, respectively³⁴. For quantized magnon excitations, the core remains quasi-static in the center and the magnetic moments in the skirt of the vortex precess collectively^{35,36}. In thin disks, these quantized modes are in the GHz range and are indexed by two integers (n, m), where the radial index n denotes the number of nodal lines along the radial direction of the disk, while the azimuthal index m counts the number of periods along the angular direction. Figure 1(c) depicts the fundamental mode (0,0). The frequencies of both classes of modes strongly depend on the material parameters and disk dimensions.

We studied vortex modes in ferromagnetic $Ni_{81}Fe_{19}$ disks patterned on top of a $2\,\mu m$ -wide central signal line of an on-chip coplanar waveguide. Microwave currents flowing through this waveguide generate oscillating in-plane magnetic fields, which due to their symmetry couple directly only to either the vortex gyration or to magnon modes with az-





^{a)}Electronic mail: k.schultheiss@hzdr.de b)Electronic mail: h.schultheiss@hzdr.de

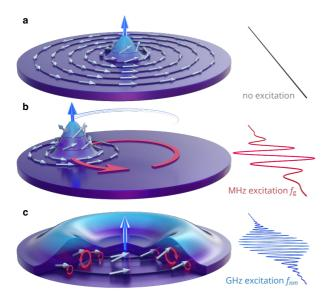


Figure 1. Excitations of the magnetic vortex state. a, Vortex ground state in a magnetic disk, a few tens of nm in thickness and a few μ m in diameter, with the magnetic moments (white arrows) curling in-plane around the vortex core (blue arrow), a narrow region at the disk centre where the magnetization points perpendicularly to the film plane. b, Gyration of the vortex core around its equilibrium position, driven by oscillatory external fields in the MHz range, f_g . c, Regular magnon modes with frequency f_{nm} in the GHz range, where the vortex core remains quasi-static in the disk centre. Here, the lowest-order mode with radial index n=0 and azimuthal index m=0 is sketched. Displacements and amplitudes are not drawn to scale

imuthal mode numbers $m=\pm 1$, depending on the applied frequency, as shown in Fig. 2(a). For a 2 µm-diameter disk, a strong resonant response can be observed for a microwave field at $f_{nm}=6.2\,\mathrm{GHz}$, which is visible in the experimental spectra obtained with Brillouin light scattering (BLS) microscopy (for a microwave power of $-5\,\mathrm{dBm}$) and micromagnetic simulations (for an excitation amplitude of $0.25\,\mathrm{mT}$). Fig. 2(b) shows the simulated spatial profile of the mode excited at $f_{nm}=6.2\,\mathrm{GHz}$, which confirms that the azimuthal mode (0,1) couples effectively to the microwave drive. Simulated profiles for modes with n=0 and different $m=0,-1,\pm 2,\pm 3$ are also shown for reference, but these do not appear in the spectral response in Fig. 2(a).

FLOQUET MAGNONS OF A MAGNETIC VORTEX STATE

To probe the dynamics far from equilibrium, a second microwave signal with $f_{\rm g}=200\,{\rm MHz}$ (at $-5\,{\rm dBm}$), close to the fundamental gyration frequency for the $2\,{\rm \mu m}$ -wide disk, is applied in addition to the first microwave signal with $f_{nm}=6.2\,{\rm GHz}$ that excites the (0,1) mode. In both the experimental and simulated spectra, a frequency comb appears around the initially excited azimuthal mode (f_{nm}) , with the spacing

between the sideband peaks given by the gyration frequency $f_{\rm g}$. In the simulated spectra, the gyration along with its harmonics are visible in the sub-GHz range, but these are below the instrumental limit of our experiment. Fig. 2(d) shows the simulated spatial profiles of the modes that constitute the frequency comb. Neighboring modes in the comb are not only shifted in frequency by $\pm f_{\rm g}$, but their azimuthal index also vary by an increment of $\Delta m = \pm 1$. Importantly, the magnon modes about the gyrating vortex exhibit qualitatively different profiles compared to their counterparts in the static case [Fig. 2(b)], indicating a fundamental change in character resulting from the periodic vortex motion.

Previous observations of magnon frequency combs have been attributed to resonant three- or four-magnon scattering involving regular modes of the system³⁷, including offresonant scattering within the linewidths of the existing modes³⁸, or scattering with other textures such as skyrmions³⁹ or domain walls⁴⁰. The modes we observe within the frequency comb are not part of the regular magnon spectrum. This is confirmed in micromagnetic simulations of the Langevin dynamics of the magnetization in which thermal fields populate the magnon modes. In the absence of microwave drive, we recover the regular spectrum of vortex eigenmodes corresponding to a static core, as shown in Fig. 2(e) for the four lowest radial indices, n = 0 to 3. Higherorder azimuthal modes in this configuration are typically degenerate, while for small m ($\pm 1, \pm 2$ for the disk dimensions studied) the magnon modes are hybridized with the gyrotropic mode and exhibit a sizeable frequency difference between opposite azimuthal numbers⁴¹. We can compare this regular magnon dispersion to the results obtained for a gyrating vortex, by overlaying the modes identified in the frequency comb as hollow blue dots in Fig. 2(e). It is clear that several modes in the frequency comb do not coincide with the regular magnon dispersion.

The frequency comb appears when the disk is excited with two frequencies f_{nm} and $f_{\rm g}$ simultaneously. The additional low-amplitude, low-frequency drive at $f_{\rm g}$ leads to a periodic modulation of the ground state which results in the generation of Floquet states. This behavior is reproduced in micromagnetics simulations when a rotating in-plane magnetic field, whose frequency matches the gyrotropic mode frequency $f_{\rm g}$, is included in addition to the thermal fluctuations. As Fig. 2(f) shows, the resulting spectra exhibit a frequency comb related to the Floquet magnon bands induced by the core gyration. For larger values of |m|, these Floquet bands resemble the regular magnon dispersion but shifted by $\pm f_g$ and $\pm m = 1$. For smaller values of |m|, however, the bands are much more complex, differing strongly from the regular magnon dispersion with band crossings and avoided level crossings. Furthermore, Floquet magnons of opposite azimuthal mode indices at large |m| exhibit a larger frequency difference compared to regular modes.



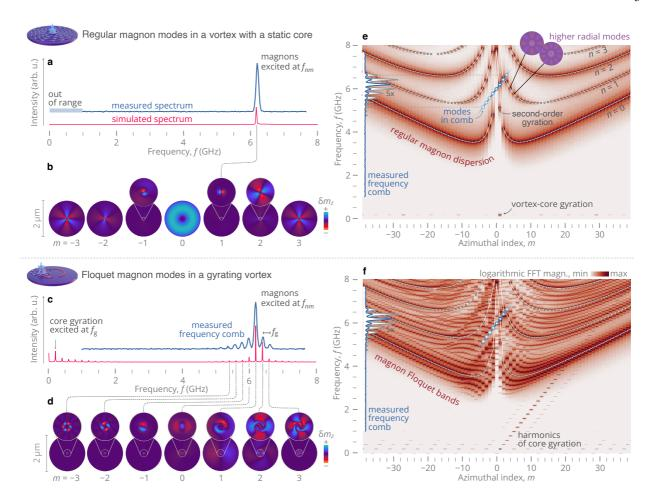


Figure 2. Regular magnon modes in a vortex with a static core compared to Floquet magnon modes in a gyrating vortex. a, Spectra of the magnetic response in a 50 nm-thick and $2 \mu \text{m}$ -wide $\text{Ni}_{81}\text{Fe}_{19}$ disk when exciting at a single microwave frequency of $f_{nm}=6.2 \, \text{GHz}$ and the vortex core remaining static. The upper blue spectrum is measured using BLS microscopy (at $-5 \, \text{dBm}$), the lower red spectrum results from micromagnetic simulations (at $0.25 \, \text{mT}$). Curves are shifted vertically for clarity. b, The simulated spatial profile of the dynamic out-of-plane component δm_z of the mode excited at $f_{nm}=6.2 \, \text{GHz}$ confirms that only the mode (0,1) responds to the drive. The other modes with n=0 and different $m=0,-1,\pm 2,\pm 3$ are not part of the spectral response but only plotted for illustrating their spatial profiles. c, Simultaneously driving the vortex core gyration at $f_g=200 \, \text{MHz}$ and the magnon mode at $f_{nm}=6.2 \, \text{GHz}$ leads to the generation of a magnon frequency comb with its spacing matching f_g . d, The simulated profiles of the comb modes in this gyrating vortex show clear differences from their regular counterparts in the vortex with a static core. e, Simulated dispersion of thermally populated magnon modes in the vortex with a static core plotted for different radial indices. The modes measured in the frequency comb (hollow blue dots) do not coincide with modes on the regular magnon dispersion. f, Micromagnetic simulations of the thermal magnon population in a gyrating vortex show the Floquet magnon bands. To highlight their differences, the white data represents the regular magnon dispersion.

FLOQUET THEORY

The qualitative change to the magnon spectrum and the emergence of additional bands can be understood within Floquet theory of a many-particle picture of vortex modes that incorporates magnon-magnon interactions. Consider the following Hamiltonian describing vortex gyration and quantized magnon modes (with $\hbar = 1$),

$$\hat{H} = \Omega \hat{N}_{\sigma} + \sum_{nm} \omega_{nm} \hat{n}_{nm} + \hat{H}_{\text{int}}, \tag{1}$$

with $\Omega=2\pi f_{\rm g}$ and $\hat{N}_{\sigma}=\hat{A}_{\sigma}^{\dagger}\hat{A}_{\sigma}$ being the frequency and occupation number of the gyrotropic mode, $\sigma=\pm 1$ the gyration sense, and ω_{nm} and $\hat{n}_{nm}=\hat{a}_{nm}^{\dagger}\hat{a}_{nm}$ the respective quantities of the regular magnon modes. The operators $\hat{A}_{\sigma}^{\dagger}$ (\hat{A}_{σ}) and \hat{a}_{i}^{\dagger} (\hat{a}_{i}) denote the bosonic creation (annihilation) operators of the modes and $\hat{H}_{\rm int}$ the interaction between the vortex gyration and the magnon modes. Moving into the Dirac picture with respect to the gyromode \hat{A}_{σ} by transforming $\hat{A} \to \exp(-i\Omega t)\hat{A}$ allows to drop the term $\Omega\hat{N}$. In this picture, the terms of the interaction Hamiltonian $\hat{H}_{\rm int}=\hat{H}^{(1)}+\hat{H}^{(2)}+...$, which are





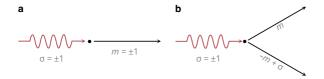


Figure 3. Particle scattering representation. Diagram of the a, two-particle and b, three-particle scattering between the gyrotropic mode of the vortex core gyration ($\sigma = \pm 1$) and magnon modes with azimuthal indices m and m'.

lowest in order of regular magnon modes, are given as

$$\hat{H}^{(1)} = e^{i\Omega t} \sum_{n} U_{n\sigma} \hat{A}_{\sigma}^{\dagger} \hat{a}_{n\sigma} + \text{h.c.}$$
 (2)

$$\hat{H}^{(1)} = e^{i\Omega t} \sum_{n} U_{n\sigma} \hat{A}_{\sigma}^{\dagger} \hat{a}_{n\sigma} + \text{h.c.}$$

$$\hat{H}^{(2)} = e^{i\Omega t} \sum_{nn'm} V_{nn'm\sigma} \hat{A}_{\sigma}^{\dagger} \hat{a}_{n'-m+\sigma} \hat{a}_{nm} + \text{h.c.}$$
(3)

and describe two-particle and three-particle scattering as well as their time-reversed processes (given by the symbol "h.c." denoting the Hermitian conjugate of the preceding term), as sketched in Fig. 3. The parameters $U_{n\sigma}$ and $V_{nn'\sigma}$ describe the coupling of the regular magnon modes \hat{a}_i to a gyrating vortex core (represented by the gyration mode \hat{A}_{σ}), which is conceptually similar to the magnon scattering on a traveling magnetic domain wall. These parameters can be found qualitatively in a Lagrangian collective variables approach assuming a constant gyration radius.

Under steady-state gyration of the vortex core, the system described by $\hat{H}(t)$ becomes periodic in time, which allows us to apply the Floquet theorem. This states that the spectrum in a time-periodic system can be obtained from the Floquet Hamiltonian $\hat{H}_{\rm F}$, which enters in the total time-evolution operator,

$$\hat{U}(t_2, t_1) = e^{-i\hat{K}(t_2)} e^{-i\hat{H}_F(t_1 - t_2)} e^{i\hat{K}(t_1)}.$$
 (4)

Here, $\hat{K}(t) = \hat{K}(t + T_g)$ is the kick operator which is timeperiodic with period $T_{\rm g}=2\pi/\Omega$, see, e.g., Refs. 42–44. Consequently, the Floquet spectrum of the system is only defined up to a multiple of the gyration frequency Ω and, therefore, can be indexed with an additional mode index λ . For the present model $\hat{K}(t)$ and \hat{H}_{F} can be found analytically, resulting in the Floquet spectrum

$$\omega_{nm\lambda} = \omega'_{nm} + \omega_0 + \lambda\Omega$$
 with $\lambda = 0, \pm 1, \pm 2, ...$ (5)

with ω_0 being a constant frequency shift due to the slight change in the ground state energy with respect to the vortex with a static core. Importantly, the frequencies $\omega_{nm}' \neq \omega_{nm}$ of the new modes do not coincide with the frequencies of the original magnon modes ω_{nm} but include non-perturbative corrections due to magnon-magnon interactions. This model explains the appearance of additional modes in the magnon spectrum of a gyrating vortex seen in Fig. 2(f). Moreover, magnon-magnon interactions with the gyration result in the strong deviations of the Floquet branches from being mere

 Ω -shifted copies of the original dispersion. This becomes apparent by overlaying the Floquet spectrum over the regular ground-state magnon dispersion from Fig. 2(e), where large deviations can already be seen in the zeroth-order branches $\lambda = 0$. Such renormalizations are a characteristic signature of Floquet systems^{42–46} and cannot be accounted for by simple frequency multiplication.

Consider the coupling between the core gyration and magnon modes within the usual particle picture, as illustrated in Fig. 3. The gyration involves selection rules for the azimuthal mode index, m, by imposing a difference of ± 1 in the scattered mode indices. This is reminiscent of Umklapp processes in crystals, where momentum conservation is satisfied up to the reciprocal space vector, \mathbf{G} , i.e. $\mathbf{k} = \mathbf{k'} + \mathbf{G}$, with the initial and scattered wave vectors k' and k, respectively. Here, we observe something analogous for the azimuthal mode number, $m = m' + \sigma$, which indicates that the gyration plays the role of a reciprocal space vector, albeit limited to values of ± 1 , and shifts the Floquet bands not only in energy but also in the azimuthal mode index.

TRANSIENT DYNAMICS OF FLOQUET MAGNONS

Like most studies on Floquet engineering to date, the theoretical framework above describes how new magnon bands are generated under periodic drive in the steady-state, i.e., for a constant gyration radius $R_{\rm g}$. However, the transient dynamics related to these bands remains largely unexplored. Figure 4 illustrates how these bands emerge from an initial static state in a $2\,\mu\mathrm{m}$ -wide $Ni_{81}Fe_{19}$ disk using micromagnetics simulations. We used a small damping constant of $\alpha = 0.0001$ (compared to the more realistic value of $\alpha = 0.007$) in order to obtain narrower spectral lines and longer transients toward steady-state gyration. After an initial thermalization step in which the Langevin dynamics is simulated over 230 ns, a rotating in-plane magnetic field at frequency $f_{\rm g}=200\,{\rm MHz}$ is applied to excite the vortex gyration. The core gyration radius as a function of time is shown in Fig. 4(a), while the magnon spectra obtained over several successive intervals are shown in Figs. 4(b-g).

Before the onset of gyration (t < 0 ns, Fig. 4(b)), the vortex core undergoes low-amplitude Brownian motion close to the disk center, with a thermal magnon spectrum corresponding to the case shown in Fig 2(e). As the rotating field is switched on and the gyration radius $R_{\rm g}$ increases, the Floquet bands emerge progressively as witnessed in the different snapshots of the dispersion relations in Fig. 4(b) to 4(g). The gradual appearance of the Floquet bands is correlated with the growth in the gyration orbit, which further underscores the key role of core gyration, rather than the external driving field.

SELF-INDUCED FLOQUET MAGNONS

We found that these Floquet states can also be self-induced by exciting magnon modes directly, using microwave frequencies an order of magnitude above the gyration frequency.





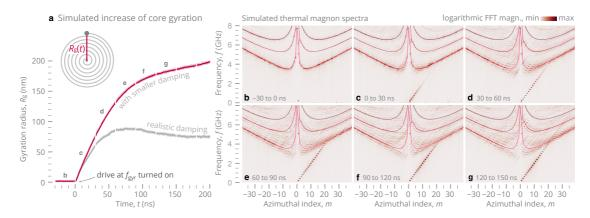


Figure 4. Emergence of Floquet bands with increasing core gyration radius. a, Simulation data for a 2 μ m-wide disk showing the temporal evolution of the gyration radius $R_{\rm g}$ when driven with its resonance frequency $f_{\rm g}$ at room temperature, for two different values of the magnetic damping. A running average is shown and placed on top of the raw data. b-g, Micromagnetic simulations show the emergence of Floquet bands in the thermal magnon spectrum of a gyrating vortex. The evolution of the thermal magnon spectra is plotted for the different time segments as annotated in a. To better discriminate the different dispersion branches, the magnetic damping has been artificially reduced to $\alpha = 0.0001$ which leads to a longer transient of the forced core gyration, compared to a more realistic value of $\alpha = 0.007$.

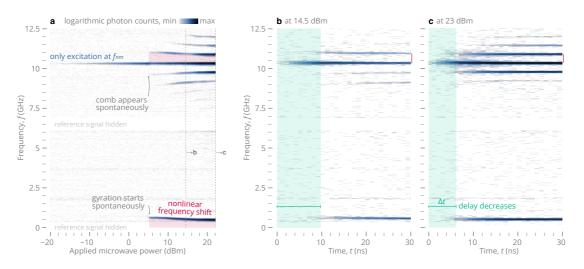


Figure 5. **Self-induced Floquet magnon bands at high driving powers. a**, Micro-focused BLS spectra showing the emergence of Floquet magnon bands with increasing applied microwave power when only a single azimuthal mode (0,1) is excited at $f_{nm}=10.2\,\mathrm{GHz}$. **b,c** Time-resolved BLS microscopy measurements demonstrate the spontaneous onset of the Floquet bands. The higher the excitation power of the azimuthal mode, the faster the vortex gyration sets in and Floquet states emerge. To be able to measure the frequency of the core gyration directly, the measurements shown here were performed on a Ni₈₁Fe₁₉ disk with 500 nm diameter and 50 nm thickness in which the gyration frequency is larger and allows its detection with micro-focused BLS at the same time as the frequency comb.

We demonstrate this experimentally in a $500 \, \mathrm{nm}$ -diameter, $50 \, \mathrm{nm}$ -thick disk, for which the fundamental gyration frequency is around $f_{\mathrm{g}} = 500 \, \mathrm{MHz}$. This value is above the instrumental limit of our micro-focus BLS measurements, which allows us to probe the gyration and magnon modes simultaneously. Figure 5(a) shows the measured BLS spectra as a function of the microwave power when a single frequency of $f_{nm} = 10.2 \, \mathrm{GHz}$ is applied. At low power, the microwave field resonantly excites a single azimuthal mode, as shown in Fig. 5(a). At the threshold power of about $5 \, \mathrm{dBm}$, a frequency comb around this azimuthal mode appears, along

with a strong spectral response in the sub-GHz regime associated with core gyration. Above this threshold, increases in the microwave power lead to a reduction in the gyration frequency, a phenomenon known as nonlinear redshift^{47,48}. This redshift is imprinted in the frequency spacing of the Floquet states [red shaded areas in Fig. 5(a)]. Additionally, increasing powers also result in shorter delays (Δt) before the onset of gyration, as observed in the time resolved BLS spectra in Figs. 5(b,c). This power dependence is a hallmark of nonlinear mode coupling, which in the present case involves the parametric excitation of the gyrotropic mode by an azimuthal





magnon mode.

While the connection between frequency combs and core gyration has been discussed in another context³⁸, our experiments establish a clear connection to Floquet physics that has previously been overlooked. The Floquet mechanism here also differs crucially from previous studies in that the primary source of modulation (core gyration) is not excited directly, but rather through the nonlinear coupling to other modes which are populated by the external drive. This self-induced mechanism is a novel feature of the vortex state.

CONCLUSION AND OUTLOOK

We have demonstrated a new approach to Floquet engineering in which the periodic drive of an internal mode, namely vortex core gyration, induces Floquet magnon bands through the nonlinear coupling with this mode. This differs inherently from more traditional approaches in which laser or microwave illumination is used to periodically modulate material constants such as exchange or anisotropy. Another difference lies in the fact that the Floquet bands can be induced either by driving the core gyration directly, with an oscillatory external magnetic field in the sub-GHz range, or indirectly, through the excitation of a higher-order eigenmode in the GHz range, which couples to the gyration through nonlinear interactions. This suggests new avenues to explore Floquet engineering with other topological magnetic solitons, such as domain walls and skyrmions, which also possess low-frequency Goldstone-like modes that couple to high-frequency eigenmodes. We anticipate that this paradigm may find applications beyond magnetism, such as in ferroelectric or superconducting systems, which also host solitonic objects like vortices.

REFERENCES

- ¹Oka, T. & Kitamura, S. Floquet Engineering of Quantum Materials. *Annual Review of Condensed Matter Physics* **10**, 387–408 (2019). URL https://www.annualreviews.org/doi/10.1146/annurev-conmatphys-031218-013423.
- ²Oka, T. & Aoki, H. Photovoltaic Hall effect in graphene. *Physical Review B* **79**, 081406 (2009). URL https://link.aps.org/doi/10.1103/PhysRevB.79.081406.
- ³Lindner, N. H., Refael, G. & Galitski, V. Floquet topological insulator in semiconductor quantum wells. *Nature Physics* 7, 490–495 (2011). URL https://www.nature.com/articles/nphys1926.
- ⁴Wang, Y. H., Steinberg, H., Jarillo-Herrero, P. & Gedik, N. Observation of Floquet-Bloch States on the Surface of a Topological Insulator. *Science* **342**, 453–457 (2013). URL https://doi.org/10.1126/science.1239834.
- ⁵Rechtsman, M. C. *et al.* Photonic Floquet topological insulators. *Nature* **496**, 196–200 (2013). URL https://www.nature.com/articles/nature12066.
- ⁶Hübener, H., Sentef, M. A., De Giovannini, U., Kemper, A. F. & Rubio, A. Creating stable Floquet-Weyl semimetals by laser-driving of 3D Dirac materials. *Nature Communications* **8**, 13940 (2017). URL https://www.nature.com/articles/ncomms13940.
- ⁷Rudner, M. S. & Lindner, N. H. Band structure engineering and non-equilibrium dynamics in Floquet topological insulators. *Nature Reviews Physics* **2**, 229–244 (2020). URL https://www.nature.com/articles/s42254-020-0170-z.

- ⁸McIver, J. W. *et al.* Light-induced anomalous Hall effect in graphene. *Nature Physics* **16**, 38–41 (2020). URL https://www.nature.com/articles/s41567-019-0698-y.
- ⁹Mentink, J. H., Balzer, K. & Eckstein, M. Ultrafast and reversible control of the exchange interaction in Mott insulators. *Nature Communications* **6**, 6708 (2015). URL https://www.nature.com/articles/ncomms7708.
- ¹⁰Mikhaylovskiy, R. et al. Ultrafast optical modification of exchange interactions in iron oxides. Nature Communications 6, 8190 (2015). URL https://www.nature.com/articles/ncomms9190.
- ¹¹ Itin, A. & Katsnelson, M. Effective Hamiltonians for Rapidly Driven Many-Body Lattice Systems: Induced Exchange Interactions and Density-Dependent Hoppings. *Physical Review Letters* 115, 075301 (2015). URL https://link.aps.org/doi/10.1103/PhysRevLett.115.075301.
- ¹²Claassen, M., Jiang, H.-C., Moritz, B. & Devereaux, T. P. Dynamical time-reversal symmetry breaking and photo-induced chiral spin liquids in frustrated Mott insulators. *Nature Communications* 8, 1192 (2017). URL https://www.nature.com/articles/s41467-017-00876-v.
- ¹³Kitamura, S., Oka, T. & Aoki, H. Probing and controlling spin chirality in Mott insulators by circularly polarized laser. *Physical Review B* 96, 014406 (2017). URL http://link.aps.org/doi/10.1103/PhysRevB. 96.014406.
- ¹⁴Liu, J., Hejazi, K. & Balents, L. Floquet Engineering of Multiorbital Mott Insulators: Applications to Orthorhombic Titanates. *Physical Review Letters* 121, 107201 (2018). URL https://link.aps.org/doi/10. 1103/PhysRevLett.121.107201.
- ¹⁵Mahmood, F. et al. Selective scattering between Floquet–Bloch and Volkov states in a topological insulator. Nature Physics 12, 306–310 (2016). URL https://www.nature.com/articles/nphys3609.
- ¹⁶ Weidemann, S., Kremer, M., Longhi, S. & Szameit, A. Topological triple phase transition in non-Hermitian Floquet quasicrystals. *Nature* 601, 354–359 (2022). URL https://www.nature.com/articles/s41586-021-04253-0.
- ¹⁷Hübener, H., De Giovannini, U. & Rubio, A. Phonon Driven Floquet Matter. *Nano Letters* 18, 1535–1542 (2018). URL https://pubs.acs.org/doi/10.1021/acs.nanolett.7b05391.
- ¹⁸Shan, J.-Y. et al. Giant modulation of optical nonlinearity by Floquet engineering. Nature 600, 235–239 (2021). URL https://www.nature.com/articles/s41586-021-04051-8.
- ¹⁹Park, S. et al. Steady Floquet-Andreev states in graphene Josephson junctions. Nature 603, 421-426 (2022). URL https://www.nature.com/articles/s41586-021-04364-8.
- ²⁰Zhou, S. et al. Pseudospin-selective Floquet band engineering in black phosphorus. Nature 614, 75–80 (2023). URL https://www.nature. com/articles/s41586-022-05610-3.
- ²¹ Sato, M., Takayoshi, S. & Oka, T. Laser-driven multiferroics and ultrafast spin current generation. *Phys. Rev. Lett.* **117**, 147202 (2016). URL https: //link.aps.org/doi/10.1103/PhysRevLett.117.147202.
- ²²Owerre, S. A. Floquet topological magnons. *Journal of Physics Communications* 1, 021002 (2017). URL https://iopscience.iop.org/article/10.1088/2399-6528/aa8843.
- ²³Owerre, S. A. Floquet Weyl Magnons in Three-Dimensional Quantum Magnets. Scientific Reports 8, 10098 (2018). URL https://www.nature.com/articles/s41598-018-28508-5.
- ²⁴Owerre, S. A. Magnonic Floquet Quantum Spin Hall Insulator in Bilayer Collinear Antiferromagnets. *Scientific Reports* 9, 7197 (2019). URL https://www.nature.com/articles/s41598-019-43702-9.
- ²⁵Elyasi, M., Sato, K. & Bauer, G. E. W. Topologically nontrivial magnonic solitons. *Phys. Rev. B* 99, 134402 (2019). URL https://link.aps. org/doi/10.1103/PhysRevB.99.134402.
- ²⁶Nakata, K., Kim, S. K. & Takayoshi, S. Laser control of magnonic topological phases in antiferromagnets. *Phys. Rev. B* **100**, 014421 (2019). URL https://link.aps.org/doi/10.1103/PhysRevB.100.014421.
- ²⁷Boström, E. V. et al. Light-induced topological magnons in twodimensional van der Waals magnets. SciPost Phys. 9, 061 (2020). URL https://scipost.org/10.21468/SciPostPhys.9.4.061.





- ²⁸ Yang, Y., Xiao, Y. & Hu, C.-M. Theory of Floquet-driven dissipative cavity magnonics. *Physical Review B* **107**, 054413 (2023). URL https:// link.aps.org/doi/10.1103/PhysRevB.107.054413.
- ²⁹Shi, H., Zhu, H., Tang, B. & Yang, C. Interacting floquet topological magnons in laser-irradiated heisenberg honeycomb ferromagnets (2023). URL https://doi.org/10.48550/arXiv.2312.06929, 2312.06929.
- ³⁰Shinjo, T., Okuno, T., Hassdorf, R., Shigeto, K. & Ono, T. Magnetic Vortex Core Observation in Circular Dots of Permalloy. *Science* 289, 930–932 (2000). URL https://www.science.org/doi/10.1126/science.289.5481.930.
- ³¹Scholz, W. et al. Transition from single-domain to vortex state in soft magnetic cylindrical nanodots. *Journal of Magnetism and Magnetic Materials* **266**, 155–163 (2003). URL https://doi.org/10.1016/ S0304-8853 (03) 00466-9.
- ³²Novosad, V. et al. Magnetic vortex resonance in patterned ferromagnetic dots. Physical Review B 72, 024455 (2005). URL https://link.aps. org/doi/10.1103/PhysRevB.72.024455.
- ³³Stoll, H. et al. Imaging spin dynamics on the nanoscale using X-Ray microscopy. Frontiers in Physics 3 (2015). URL https://doi.org/10.3389/fphy.2015.00026.
- ³⁴Guslienko, K. Y. *et al.* Eigenfrequencies of vortex state excitations in magnetic submicron-size disks. *Journal of Applied Physics* **91**, 8037–8039 (2002). URL https://doi.org/10.1063/1.1450816.
- ³⁵Guslienko, K. Y., Scholz, W., Chantrell, R. W. & Novosad, V. Vortex-state oscillations in soft magnetic cylindrical dots. *Physical Review B* **71**, 144407 (2005). URL https://link.aps.org/doi/10.1103/PhysRevB.71.144407.
- ³⁶Vogt, K. et al. Optical detection of vortex spin-wave eigenmodes in microstructured ferromagnetic disks. Physical Review B 84, 174401 (2011). URL https://link.aps.org/doi/10.1103/ PhysRevB.84.174401.
- ³⁷Hula, T. *et al.* Spin-wave frequency combs. *Applied Physics Letters* **121**, 112404 (2022). URL https://aip.scitation.org/doi/10.1063/5.0090033.
- ³⁸Wang, Z., Yuan, H., Cao, Y. & Yan, P. Twisted Magnon Frequency Comb and Penrose Superradiance. *Physical Review Letters* **129**, 107203 (2022). URL https://link.aps.org/doi/10.1103/PhysRevLett.129.107203.
- ³⁹Wang, Z. et al. Magnonic Frequency Comb through Nonlinear Magnon-Skyrmion Scattering. Physical Review Letters 127, 037202 (2021). URL https://link.aps.org/doi/10.1103/PhysRevLett.127.037202.
- ⁴⁰Zhou, Z.-w., Wang, X.-g., Nie, Y.-z., Xia, Q.-l. & Guo, G.-h. Spin wave frequency comb generated through interaction between propagating spin wave and oscillating domain wall. *Journal of Magnetism and Magnetic Materials* 534, 168046 (2021). URL https://linkinghub.elsevier.com/retrieve/pii/S030488532100322X.
- ⁴¹Guslienko, K. Y., Slavin, A. N., Tiberkevich, V. & Kim, S.-K. Dynamic Origin of Azimuthal Modes Splitting in Vortex-State Magnetic Dots. *Physical Review Letters* **101**, 247203 (2008). URL https://link.aps.org/doi/10.1103/PhysRevLett.101.247203.
- ⁴²Goldman, N. & Dalibard, J. Periodically driven quantum systems: Effective hamiltonians and engineered gauge fields. *Phys. Rev. X* 4, 031027 (2014). URL https://link.aps.org/doi/10.1103/PhysRevX.4.031027.
- ⁴³Marin Bukov, L. D. & Polkovnikov, A. Universal high-frequency behavior of periodically driven systems: from dynamical stabilization to floquet engineering. *Advances in Physics* **64**, 139–226 (2015). URL https://doi.org/10.1080/00018732.2015.1055918.
- ⁴⁴Eckardt, A. & Anisimovas, E. High-frequency approximation for periodically driven quantum systems from a floquet-space perspective. *New Journal of Physics* 17, 093039 (2015). URL https://dx.doi.org/10.1088/1367-2630/17/9/093039.
- ⁴⁵Dunlap, D. H. & Kenkre, V. M. Dynamic localization of a charged particle moving under the influence of an electric field. *Phys. Rev. B* 34, 3625–3633 (1986). URL https://link.aps.org/doi/10.1103/PhysRevB.34.3625.
- ⁴⁶Grifoni, M. & Hänggi, P. Driven quantum tunneling. *Physics Reports* 304, 229–354 (1998). URL https://www.sciencedirect.com/

- science/article/pii/S0370157398000222.
- ⁴⁷Guslienko, K. Y., Heredero, R. H. & Chubykalo-Fesenko, O. Nonlinear gyrotropic vortex dynamics in ferromagnetic dots. *Phys. Rev. B* 82, 014402 (2010). URL https://link.aps.org/doi/10.1103/PhysRevB.82.014402.
- ⁴⁸Sushruth, M. et al. Electrical measurement of magnetic-field-impeded polarity switching of a ferromagnetic vortex core. *Physical Review B* **94**, 100402 (2016). URL https://link.aps.org/doi/10.1103/ PhysRevB.94.100402.
- ⁴⁹Crameri, F., Shephard, G. E. & Heron, P. J. The misuse of colour in science communication. *Nature Communications* 11, 5444 (2020). URL https: //www.nature.com/articles/s41467-020-19160-7.
- ⁵⁰Van Der Velden, E. CMasher: Scientific colormaps for making accessible, informative and 'cmashing' plots. *Journal of Open Source Software* 5, 2004 (2020). URL https://joss.theoj.org/papers/10.21105/joss.02004.
- ⁵¹Sebastian, T., Schultheiss, K., Obry, B., Hillebrands, B. & Schultheiss, H. Micro-focused Brillouin light scattering: imaging spin waves at the nanoscale. *Frontiers in Physics* 3 (2015). URL http://journal.frontiersin.org/Article/10.3389/fphy.2015.00035/abstract.
- ⁵²Mock, R., Hillebrands, B. & Sandercock, R. Construction and performance of a Brillouin scattering set-up using a triple-pass tandem Fabry-Perot interferometer. *Journal of Physics E: Scientific Instruments* 20, 656–659 (1987). URL https://iopscience.iop.org/article/10.1088/0022-3735/20/6/017.
- 53 Vansteenkiste, A. et al. The design and verification of Mu-Max3. AIP Advances 4, 107133 (2014). URL https://pubs.aip.org/adv/article/4/10/107133/584191/The-design-and-verification-of-MuMax3.
- ⁵⁴Brown, W. Thermal Fluctuations of a Single-Domain Particle. *Physical Review* **130**, 1677–1686 (1963). URL https://doi.org/10.1103/PhysRev.130.1677.
- 55 Leliaert, J. et al. Adaptively time stepping the stochastic Landau-Lifshitz-Gilbert equation at nonzero temperature: Implementation and validation in MuMax3. AIP Advances 7, 125010 (2017). URL https://pubs.aip.org/adv/article/7/12/125010/974786/Adaptively-time-stepping-the-stochastic-Landau.
- ⁵⁶Bouzidi, D. & Suhl, H. Motion of a Bloch domain wall. *Physical Review Letters* **65**, 2587–2590 (1990). URL https://doi.org/10.1103/physrevlett.65.2587.
- ⁵⁷Krivosik, P. & Patton, C. Hamiltonian formulation of nonlinear spin-wave dynamics: Theory and applications. *Physical Review B* 82, 184428 (2010). URL https://doi.org/10.1103/physrevb.82.184428.
- ⁵⁸Verba, R. et al. Theory of three-magnon interaction in a vortex-state magnetic nanodot. *Physical Review B* **103**, 014413 (2021). URL https://doi.org/10.1103/physrevb.103.014413.

ACKNOWLEDGMENTS

The authors thank A. Manchon for pointing us in the direction of Floquet physics, B. Scheumann for depositing the $Ni_{81}Fe_{19}$ and Au films, V. Iurchuk for contributing to the micromagnetic simulations in the early phase of the project, and A. Hoffmann for fruitful discussions.

Funding

This work was supported by the Deutsche Forschungsgemeinschaft (DFG) through the programs KA 5069/3-1 and GL 1041/1-1, and the EU Research and Innovation Programme Horizon Europe under grant agreement no. 101070290 (NIM-FEIA). Support by the Nanofabrication Facilities Rossendorf (NanoFaRo) at the IBC is gratefully acknowledged.





Author contributions

H.S., K.S. and C.H. conceived the experiments. K.S. fabricated the sample. C.H. carried out the experiments. C.H. and J.-V.K. performed the micromagnetic simulations. J.M., L.K. and J.-V.K. developed the theory. L.K., C.H., J.-V.K, K.S. and H.S. visualized the results. J.-V.K., T.D., J.M., A.K., K.S., J.F., and H.S. acquired funding. All authors analyzed the data and discussed the results. L.K., J.-V.K., J.M., A.K., and K.S. wrote the original draft of the paper. All authors reviewed and edited the paper.

Competing interest

The authors have no conflicts to disclose.

Data and materials availability

The data that support the findings of this study are openly available in RODARE. We used scientific color maps to prevent visual distortion of the data and exclusion of readers with color-vision deficiencies⁴⁹. Specifically, the color maps used include *oslo* (https://www.fabiocrameri.ch/colourmaps/), *cmocean.map* (https://matplotlib.org/cmocean/) and *guppy* (https://cmasher.readthedocs.io/index.html⁵⁰).

SUPPLEMENTARY MATERIALS

Materials and Methods Figure S1 References [51-58]



SUPPLEMENTARY MATERIALS

Sample preparation

The experiments discussed in this work were performed on the sample shown in Fig. S1 that was fabricated in a two-step procedure. We started with an undoped, high-resistance silicon substrate. In a first step, we patterned the coplanar waveguide using a double-layer resist of methyl methacry-late (EL11) and poly(methyl methacrylate) (950 PMMA-A2), electron beam lithography, electron beam evaporation of a $Cr(5\,\mathrm{nm})/Au(65\,\mathrm{nm})$ layer and subsequent lift-off in an acetone bath. The central line and ground lines of the coplanar waveguide have widths of 2 μ m and 13.5 μ m, respectively, the gap between them is 2.8 μ m wide.

In a second step, the magnetic structures with different diameters (500 nm, 1 μ m, and 2 μ m) are patterned directly on top of the central signal line of the coplanar waveguide. Therefore, we use a poly(methyl methacrylate) (950 PMMA-A6) resist, electron beam lithography, electron beam evaporation of a Cr(5 nm)/Ni₈₁Fe₁₉(50 nm)/Cr(2 nm) layer and subsequent lift-off in an acetone bath.

Time-resolved Brillouin light scattering microscopy

All experimental measurements were performed at room temperature. The magnon spectra were detected by means of Brillouin light scattering microscopy⁵¹. Therefore, a monochromatic, continuous-wave 532 nm laser was focused onto the sample surface using a microscope lens with a high numerical aperture, yielding a spatial resolution of about 300 nm. The backscattered light was then directed into a Tandem Fabry-Pérot interferometer⁵² in order to measure the frequency shift caused by the inelastic scattering of photons and magnons. The detected intensity of the frequency-shifted signal is directly proportional to the magnon intensity at the re-

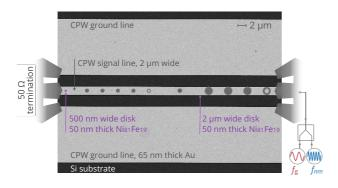


Figure S1. Scanning electron micrograph of the studied sample. $50\,\mathrm{nm}$ -thick $\mathrm{Ni}_{81}\mathrm{Fe}_{19}$ disks with different diameters D=0.5,1, and $2\,\mathrm{\mu m}$ are positioned on top of the central signal line of a coplanar waveguide (CPW). For actively exciting magnetization dynamics in different frequency ranges f_g and f_{nm} , two separate signal sources are used.

spective focusing position.

The low-frequency range is challenging to measure using Brillouin light scattering due to the high intensity of the elastically scattered Rayleigh peak, whose flank covers the low frequency signals. In details, the low-frequency detection limit of the interferometer is determined by the course spacing of the etalon mirrors (distance L_1 in Fig. 1(b) in Ref. 52) which defines the free spectral range. The data shown in Fig. 5 was recorded with a mirror spacing of 23 mm, while the spectra plotted in 2 were measured with a mirror spacing of 18 mm. Hence, the different detection limits in the low-frequency range.

When using microwave pulses to excite magnons, it is possible to measure the temporal evolution of the magnon spectra using a time-of-flight principle. Therefore, we simultaneously monitor the state of the interferometer and the time when each photon is detected with respect to a clock provided by the microwave generator using a time-to-digital converter. In order to acquire enough signal, the pulsed experiment needs to be repeated stroboscopically, covering hundred thousands of repetitions.

During all experiments, the investigated microstructure was imaged using a red LED and a CCD camera. Displacements and drifts of the sample were tracked by an image recognition algorithm and compensated by the sample positioning system.

To account for the different spatial distributions of the magnon modes, the signal was integrated over 3 radial and 4 azimuthal positions across half the $2\,\mu\text{m}$ -wide disk. The signal for the $500\,\text{nm}$ -wide disk was obtained at a singular position.

Micromagnetic simulations

Simulations of the vortex dynamics were performed using the open-source finite-difference micromagnetics code MU-MAX3⁵³, which performs a time integration of the Landau-Lifshitz-Gilbert equation of motion of the magnetization m(r,t)

$$\frac{\partial m}{\partial t} = -\gamma m \times (B_{\text{eff}} + b_{\text{th}}) + \alpha m \times \frac{\partial m}{\partial t}.$$
 (S1)

Here, $\boldsymbol{m}(\boldsymbol{r},t) = \boldsymbol{M}(\boldsymbol{r},t)/M_s$ is a unit vector representing the orientation of the magnetization field $\boldsymbol{M}(\boldsymbol{r},t)$ with M_s being the saturation magnetization, $\gamma = g\mu_B/\hbar$ is the gyromagnetic constant, and α is the dimensionless Gilbert-damping constant. The effective field, $\boldsymbol{B}_{\rm eff} = -\delta U/\delta \boldsymbol{M}$, represents a variational derivative of the total magnetic energy U with respect to the magnetization, where U contains contributions from the Zeeman, nearest-neighbor Heisenberg exchange, and dipole-dipole interactions. The term $\boldsymbol{b}_{\rm th}$ represents a stochastic field with zero mean, $\langle b_{\rm th}^i(\boldsymbol{r},t)\rangle=0$ and spectral properties satisfying 54

$$\langle b_{\rm th}^i(\boldsymbol{r},t)b_{\rm th}^j(\boldsymbol{r}',t')\rangle = \frac{2\alpha k_B T}{\gamma M_s V}\delta_{ij}\delta(\boldsymbol{r}-\boldsymbol{r}')\delta(t-t'), \ \ (S2)$$

with amplitudes drawn from a Gaussian distribution. Here, k_B is Boltzmann's constant, T is the temperature, and V denotes





the volume of the finite difference cell. This stochastic term models the effect of thermal fluctuations acting on the magnetization dynamics. An adaptive time-step algorithm based on a sixth-order Runge-Kutta-Fehlberg method was used to perform the time integration⁵⁵.

We model our 50-nm thick, $2-\mu m$ diameter disk using $512 \times 512 \times 8$ finite difference cells with $\gamma = 1.86 \times$ $10^{-11} \,\mathrm{rad/(Ts)}$, $M_{\mathrm{s}} = 775 \,\mathrm{kA/m}$, an exchange constant of $A_{\rm ex}=12\,{\rm pJ/m},$ and $\alpha=0.007$ — the nominal value for this material. Note that smaller values of α were used to highlight different aspects of the Floquet bands, as discussed in the main text.

The dispersion relations shown in Fig. 2 were computed as follows. For each of the non-driven and driven cases, time integration of the stochastic dynamics with $\alpha = 0.0007$ was performed over an interval of 10 µs and the out-of-plane magnetization fluctuations corresponding to the different azimuthal index, $a_m(t)$, were recorded. This involved a spatial Fourier decomposition that is computed on-the-fly by projecting out the magnetization $m_z(\mathbf{r},t)$ using the basis functions $\psi(\mathbf{r}) = e^{im\phi},$

$$a_m(t) = \int dV \ \psi^*(\mathbf{r}) \, m_z(\mathbf{r}, t), \tag{S3}$$

with ϕ representing the angular variable in cylindrical coordinates. The power spectrum for each $a_m(t)$ was then computed using the Welch method, which involves averaging over the power spectra generated from the discrete Fourier transform of half-overlapping 400-ns Hann windows into which the original time series data is sliced. Note that the basis functions chosen are taken to be uniform across the film thickness, which means the power spectra shown only capture symmetric thickness modes. In the driven case, a rotating in-plane magnetic field with a frequency of 200 MHz and an amplitude of 0.05 mT was applied.

The dispersion relations shown in Fig. 4 were obtained in a similar way with $\alpha = 0.0001$, except that smaller 30-ns windows were used for the Fourier transform of the time series data in order to produce different snapshots in time of the Floquet bands.

Floquet theory

To describe self-induced Floquet magnon modes in a magnetic vortex, we consider the following Hamiltonian (Eq. (1) of the main text)

$$\hat{H} = \Omega \hat{N}_{\sigma} + \sum_{nm} \omega_{nm} \hat{n}_{nm} + \hat{H}_{\text{int}}$$
 (S4)

where Ω_{σ} is the frequency of the vortex-core oscillation with mode occupation $\hat{N}_{\sigma} = \hat{A}_{\sigma}^{\dagger} \hat{A}_{\sigma}$ and gyration sense (circular polarization) $\sigma=\pm 1.$ ω_{nm} is the regular magnon dispersion with mode occupation $\hat{n}_{nm} = \hat{a}_{nm}^{\dagger} \hat{a}_{nm}$, with \hat{a}_{nm} (\hat{a}_{nm}^{\dagger}) a annihilation (creation) operator for magnons with radial index n and azimuthal index m. \hat{H}_{int} describes the coupling between

the magnon modes and the vortex gyration. Phenomenologically, this interaction can be derived from the Lagrangian formulation in collective coordinates⁵⁶, while here, for simplicity, we only consider a minimal model consistent with a Hamiltonian formulation of nonlinear magnon modes^{57,58}. In leading order, this model is determined by terms only involving one and two magnon modes: $\hat{H}_{\text{int}} = \hat{H}^{(1)} + \hat{H}^{(2)}$, with

$$\hat{H}^{(1)} = \sum U_{n\sigma} \hat{A}_{\sigma}^{\dagger} \hat{a}_{n\sigma} + h.c. \tag{S5}$$

$$\hat{H}^{(1)} = \sum_{n} U_{n\sigma} \hat{A}_{\sigma}^{\dagger} \hat{a}_{n\sigma} + h.c.$$

$$\hat{H}^{(2)} = \sum_{nn'm} V_{nn'm\sigma} \hat{A}_{\sigma}^{\dagger} \hat{a}_{n'-m+\sigma} \hat{a}_{nm} + h.c.$$
(S6)

Note that we do not include a summation over σ since, in practice, no superposition of left and right rotating vortex cores arise. $U_{n\sigma}$ and $V_{nn'm\sigma}$ are the expansion coefficients for the terms linear and quadratic in magnon operators. We are interested in the self-induced changes of the spectrum ω_{nm} of the magnon modes due to the periodic oscillation of the core gyration. To this end it is convenient to go into the interaction picture with respect to the $H_0=\Omega\hat{N}_\sigma$. This results in replacing $\hat{A}^{\dagger} \to \hat{A}^{\dagger} \exp(i\Omega t)$, $\hat{A} \to \hat{A} \exp(-i\Omega t)$, while H_0 drops out. Then we are left with solving:

$$\hat{H}_m = \hat{H}_m^{(0)} + \hat{H}_m^{(1)} + \hat{H}_m^{(2)} \tag{S7}$$

$$\hat{H}_m^{(0)} = \omega_m \hat{n}_m \tag{S8}$$

$$\hat{H}_{m}^{(1)} = \delta_{m\sigma} \left(U_{\sigma} e^{i\Omega t} \hat{A}_{\sigma}^{\dagger} \hat{a}_{\sigma} + U_{\sigma}^{*} e^{-i\Omega t} \hat{A}_{\sigma} \hat{a}_{\sigma}^{\dagger} \right)$$
 (S9)

$$\hat{H}_{m}^{(2)} = V_{m}e^{\mathrm{i}\Omega t}\hat{A}_{\sigma}^{\dagger}\hat{a}_{-m+\sigma}\hat{a}_{m} + V_{m}^{*}e^{-\mathrm{i}\Omega t}\hat{A}_{\sigma}\hat{a}_{-m+\sigma}^{\dagger}\hat{a}_{m}^{\dagger},$$
(S10)

where we dropped the indices n to simplify the notation. Since this Hamiltonian is periodic in time, we can use the Floquet theorem, which states that the spectrum in the presence of driving can be obtained from the Floquet Hamiltonian \hat{H}_F that enters the total evolution operator $\hat{U}(t_2, t_1)$ of the system

$$\hat{U}(t_2, t_1) = e^{-\mathrm{i}\hat{K}(t_2)} e^{-\mathrm{i}\hat{H}_F(t_1 - t_2)} e^{\mathrm{i}\hat{K}(t_1)}, \tag{S11}$$

where $\hat{K}(t) = \hat{K}(t+T)$, is an hermitian operator that is periodic with period $T=2\pi/\Omega.$ Clearly, the Floquet spectrum of the system is then defined only modulo the driving frequency Ω . Interestingly, for the problem at hand we can find H_F and \hat{K} analytically. Choosing $\hat{K}(t) = -\Omega \hat{n}_m t$ yields the timeindependent Floquet Hamiltonian:

$$\hat{H}_F^{(0)} = \frac{1}{2} (\omega_m - \Omega) \hat{n}_m + \frac{1}{2} (\omega_{-m+\sigma} - \Omega) \hat{n}_{-m+\sigma}$$
 (S12)

$$\hat{H}_F^{(1)} = \frac{1}{2} (\delta_{m,\sigma} + \delta_{-m+\sigma,\sigma}) \left(U_{\sigma} \hat{A}_{\sigma}^{\dagger} \hat{a}_{\sigma} + U_{\sigma}^* \hat{A}_{\sigma} \hat{a}_{\sigma}^{\dagger} \right) (S13)$$

$$\hat{H}_F^{(2)} = V_m \hat{A}_\sigma^{\dagger} \hat{a}_{-m+\sigma} \hat{a}_m + V_m^* \hat{A}_\sigma \hat{a}_{-m+\sigma}^{\dagger} \hat{a}_m^{\dagger}$$
 (S14)

For stroboscopic times $t_2 = t_1 + kT$, k an integer, this is equivalent to the interaction picture with the Hamiltonian $\hat{H}' = \Omega \hat{n}_m$. To gain qualitative insight, it is sufficient to limit the remaining discussion to the case in which we can





treat the steady core gyration as a classical variable, $A=\langle\hat{A}\rangle$, which we absorb in the definitions of the coupling strengths $U\to AU$ and $V\to AV$. The Floquet Hamiltonian can then be diagonalized with a generalized Bogolyubov transforma-

tion:

$$\hat{\alpha}_m = u_m(\hat{a}_m + \lambda_m) + v_m(\hat{a}_{-m+\sigma}^{\dagger} + \mu_m^*), \quad (S15)$$

$$\hat{\alpha}_{-m+\sigma} = u_m(\hat{a}_{-m+\sigma} + \mu_m) + v_m(\hat{a}_m^{\dagger} + \lambda_m^*), \quad (S16)$$

where λ_m, μ_m and u_m, v_m , with $|u_m|^2 - |v_m|^2 = 1$, are (generally complex) parameters. Substitution and rearrangement of the terms under the sum yields the Floquet Hamiltonian

$$\hat{H}_{Fm} = \omega_m' \hat{\alpha}_m^{\dagger} \hat{\alpha}_m + \omega_m^0, \tag{S17}$$

$$\omega_m' = \frac{1}{2} \left(\omega_m - \omega_{-m+\sigma} \right) + \frac{1}{2} \sqrt{(\omega_m + \omega_{-m+\sigma} - 2\Omega)^2 - 16|V_m|^2}$$
(S18)

$$\omega_{m}^{0} = -\frac{\frac{1}{2}(\omega_{m} - \Omega)|\delta_{-m+\sigma,\sigma}U_{\sigma}|^{2} + \frac{1}{2}(\omega_{-m+\sigma} - \Omega)|\delta_{m,\sigma}U_{\sigma}|^{2}}{\frac{1}{4}(\omega_{m} - \Omega)(\omega_{-m+\sigma} - \Omega) - |V_{m}|^{2}} - \frac{1}{2}\sqrt{(\omega_{m} + \omega_{-m+\sigma} - 2\Omega)^{2} - 16|V_{m}|^{2}}$$
(S19)

Reinserting the index n, the Floquet spectrum of the system features the modes

with
$$\lambda = 0, \pm 1, \pm 2, \dots$$

$$\omega_{nm\lambda} = \omega'_{nm} + \omega_{nm}^0 + \lambda \Omega_{\sigma} \tag{S20}$$

